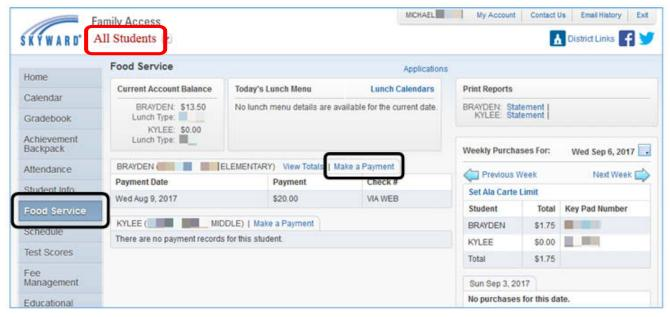
MAKE A PAYMENT ONLINE -- PARENTS

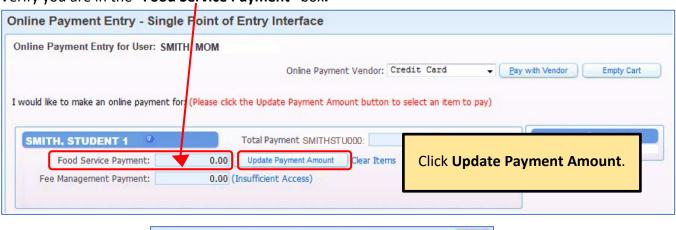
Parents log into Skyward by going to https://skystu.jordan.k12.ut.us. Login area should say 'Family/Student Access'. Contact your school for your Parent Login Id and Password information if needed.

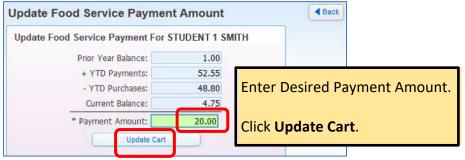


Select **Food Service** from the left Menu, select **All Students** if you wish to make a payment for more than one student. Click **Make a Payment.**

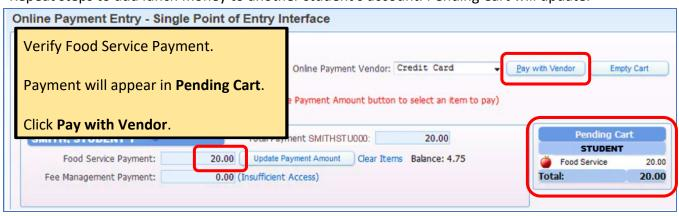


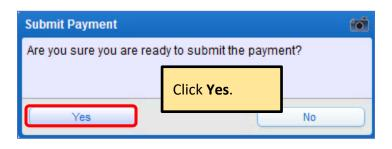
Verify you are in the "Food Service Payment" box.

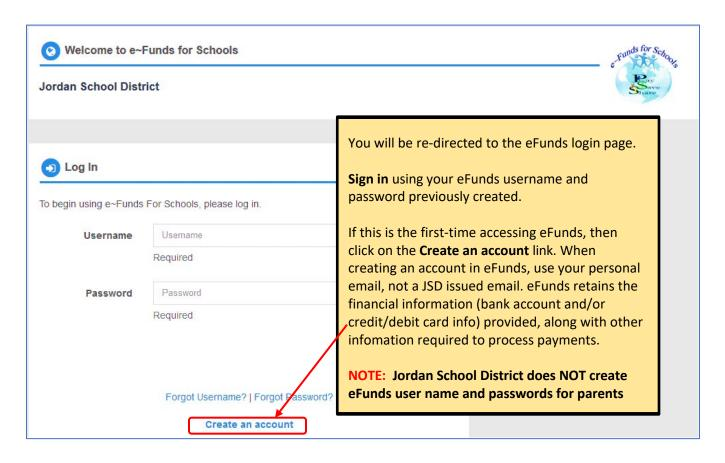




*Repeat steps to add lunch money to another student's account. Pending Cart will update.



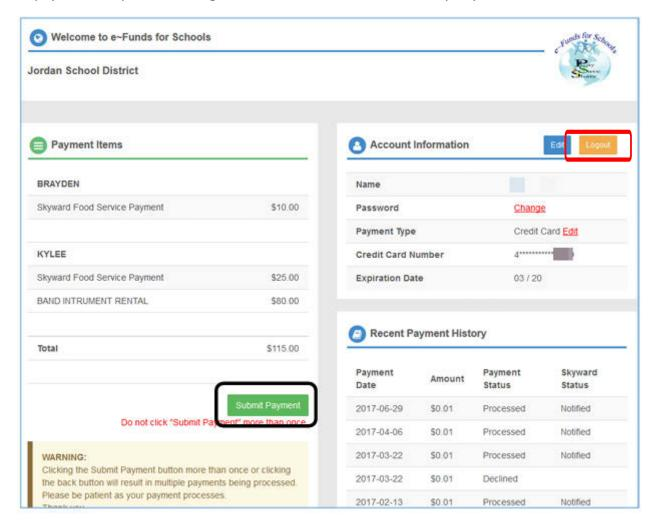




Please Note: If a parent has a problem with their eFunds account, please have them contact eFunds directly at 866-770-5856

Parent Online Payment - eFunds Login Page:

In eFunds, click **Submit Payment** to complete the web payment. Note: Do not double click, be patient and do not click Submit Payment more than one time. It will result in multiple payments being processed. After payment has processed, **Logout** in order to maintain the security of your credit card information.



*Please Note: Payments can only be made by using the full Family Access Skyward site, which can be used on any device. The Family Access Skyward Mobile site and Mobile App provide limited functionality and are currently unable to process payments.

